



- 316L SS Pressure Sensor
- High Pressure
- 0 100mV Output
- Absolute

DESCRIPTION

The Model 89 UltraStable™ is a small profile, media compatible, piezoresistive silicon pressure sensor packaged in a 316L stainless steel housing. The Model 89 UltraStable™ features 5/16-32 UNEF threads and can be welded in place. It can also be packaged in a variety of threaded fittings such as 1/4 and 1/8NPT, 1/4BSP as well as custom process fittings. Contact factory for threaded fitting options.

The Model 89 UltraStable™ is designed for high pressure OEM applications where compatibility with corrosive media is required. The sensing package utilizes silicon oil to transfer pressure from the 316L stainless steel diaphragm to the sensing element.

FEATURES

- Weldable and Threaded Process Fittings
- -40°C to +125°C Operating Temperature Range
- ±0.25% Pressure Non Linearity
- Solid State Reliability

APPLICATIONS

- Hydraulic Controls
- Process Control
- Pressure Calibrators
- Refrigeration/Compressors

STANDARD RANGES

Range	psia
0 to 1000	•
0 to 3000	•
0 to 5000	•



PERFORMANCE SPECIFICATIONS

Supply Current: 1.5mA

Ambient Temperature: 25 °C (unless otherwise specified)

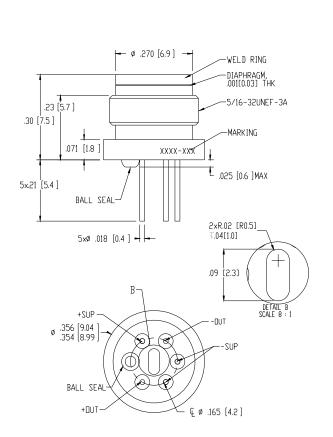
PARAMETERS	MIN	TYP	MAX	UNITS	NOTES
Sensitivity	15	22	28	mV/V@FS	
Zero Pressure Output	-4		4	mV	
Pressure Non Linearity	-0.25		0.25	%Span	1
Pressure Hysteresis		±0.05		%Span	
Repeatability		±0.02		%Span	
Input/Output Resistance	4000	4500	5000	Ω	2
Temperature Coefficient – Resistance	1300	1510	1750	ppm/°C	3
Temperature Coefficient – Sensitivity	-1450	-1250	-1000	ppm/°C	3
Temperature Coefficient – Offset		2		uV/V/ºC	3
Thermal Hysteresis – Span		±0.05		%Span	3
Thermal Hysteresis – Offset		±0.05		%Span	3
Long Term Stability – Span		±0.1		%Span	4
Long Term Stability - Offset		±0.1		%Span	4
Supply Current	0.5	1.5	2.0	mA	
Supply Voltage		5.0	12.0	V	
Insulation Resistance (50Vdc)	50			ΜΩ	5
Pressure Overload			3X	Rated	6
Operating Temperature	-40		+125	ōC	
Storage Temperature	-50		+125	ΘC	
Weight			9	grams	
Media – Pressure Port	Liquids and Gases compatible with 316L Stainless Steel				

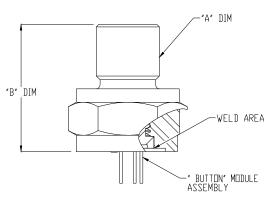
Notes

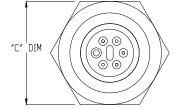
- Best fit straight line.
- Measured with both -SUP pins shorted together.
- Over the temperature range -20°C to +85°C with respect to 25°C. Long term stability over a one year period with constant current and temperature.
- Minimum resistance between case and pins. 2X maximum for 5000 psi devices.



DIMENSIONS

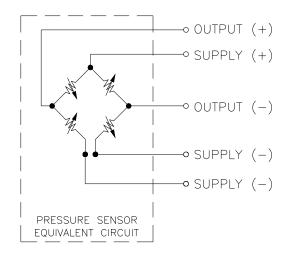






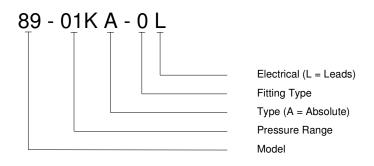
FITTING DIMENSION						
FITTING TYPE	"A" DIM	"B" DIM	"C" DIM			
1	1/4-18 NPT	-	7/8 [22.2] HEX			
2	1/8-27 NPT	-	7/8 [22.2] HEX			
3	7/16-20 UNF	-	7/8 [22.2] HEX			
4	1/4-18 NPT	-	5/8 [15.9] HEX			
5	1/4-19 BSP	-	3/4 [19.0] HEX			
8	1/8-27 NPT	-	5/8 [15.9] HEX			
9	1/4-19 BSP	-	7/8 [22.2] HEX			

CONNECTIONS





ORDERING INFORMATION



NORTH AMERICA

Measurement Specialties 45738 Northport Loop West Fremont, CA 94538 Tel: 1-800-767-1888

Fax: 1-510-498-1578

Sales: pfg.cs.amer@meas-spec.com

EUROPE

Measurement Specialties (Europe), Ltd. 26 Rue des Dames 78340 Les Clayes-sous-Bois, France

Tel: +33 (0) 130 79 33 00 Fax: +33 (0) 134 81 03 59

Sales: pfg.cs.emea@meas-spec.com

ASIA

Measurement Specialties (China), Ltd. F1.6-4D, Tian An Development Compound Shenzhen, China 518048

Tel: +86 755 8330 1004 Fax: +86 755 8330 6797

Sales: pfg.cs.asia@meas-spec.com

The information in this sheet has been carefully reviewed and is believed to be accurate; however, no responsibility is assumed for inaccuracies. Furthermore, this information does not convey to the purchaser of such devices any license under the patent rights to the manufacturer. Measurement Specialties, Inc. reserves the right to make changes without further notice to any product herein. Measurement Specialties, Inc. makes no warranty, representation or guarantee regarding the suitability of its product for any particular purpose, nor does Measurement Specialties, Inc. assume any liability arising out of the application or use of any product or circuit and specifically disclaims any and all liability, including without limitation consequential or incidental damages. Typical parameters can and do vary in different applications. All operating parameters must be validated for each customer application by customer's technical experts. Measurement Specialties, Inc. does not convey any license under its patent rights nor the rights of others.